

### CM 99-22

### **Nuevo El Presidente**

RULES: USPSA Handgun Competition Rules, current edition COURSE DESIGNER: Kent Oram—Modification by US Design Team

**START POSITION:** Standing in Box A, back to targets, toes of both feet against rear fault line of Box A, both wrists above respective shoulders. Handgun is loaded and holstered as per ready condition in rule 8.1.1 and 8.1.2.

#### STAGE PROCEDURE

Upon start signal, turn, then draw and from Box A engage T1-T3 with only two rounds per target. Then make a mandatory reload and from Box A engage T1-T3 with only two rounds per target.

#### **SCORING**

SCORING: Virginia Count, 12 rounds, 60 points

**TARGETS:** 3 Metric **SCORED HITS:** Best 4/paper

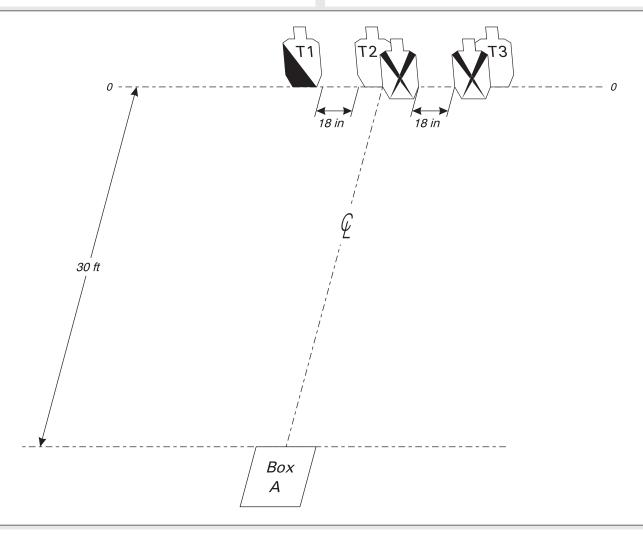
**START - STOP:** Audible - Last shot

**PENALTIES:** Per current edition USPSA Handgun

Competition Rules

Failure to perform mandatory reload will result in one procdeural penalty per

shot fired.



**SETUP NOTES:** Set paper targets to 5 feet high at shoulders. Box A is 3 feet by 3 feet. No-shoots are arranged on T2 and T3 with perforations of the non-scoring borders placed on the perforations of the A



zones of the targets. The top of the upper A/B zone of the no-shoot is even with the shoulder of the scoring targets.

#### CM 99-22 Nuevo El Presidente

#### **Written Stage Briefing**

Nuevo El Presidente is a 12-round, 60-point Virginia Count classifier course. There are three Metric targets. The best four hits per target will score. The Start signal is audible.

The start position is standing in Box A, back to targets, toes of both feet against rear fault line of Box A, both wrists above respective shoulders.

Your gun will be loaded and holstered.

The PCC start position is standing in Box A, facing downrange, heels of both feet against rear fault line of Box A, stock on belt, muzzle downrange, loaded carbine held in both hands, safety on.

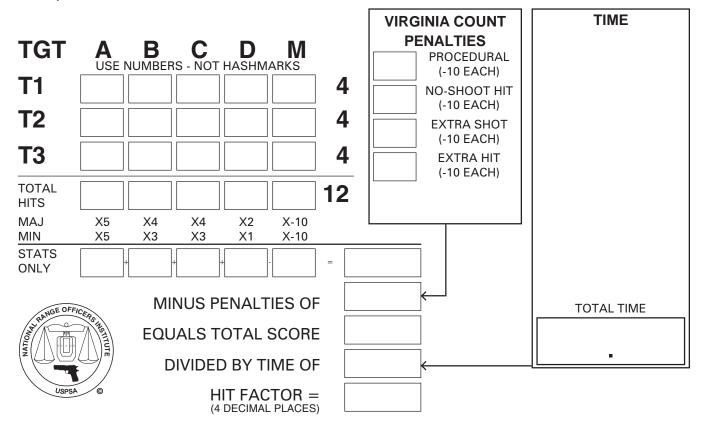
Upon start signal, from Box A only, turn then draw and engage T1-T3 with only two rounds per target, then make a mandatory reload, then engage T1-T3 with only two rounds per target.

PCC: No turn





## **Nuevo El Presidente**



Charten						REMAF	RKS	
Shooter:								
RO:								
SHOOTER NUMBER	Open	Lim.	Lim. 10	Prod.	Rev.	Sing. St.	MAJOR	minor
	NAME					USPSA #		

## Stage 2 North Star

SCORING: This is a 29 round, 145 point, Comstock course of fire.

**TARGETS**: 12 USPSA targets and 5 Plates.

**SCORED HITS:** Best 2 per USPSA, steel down = 1A

START-STOP: Audible - Last shot

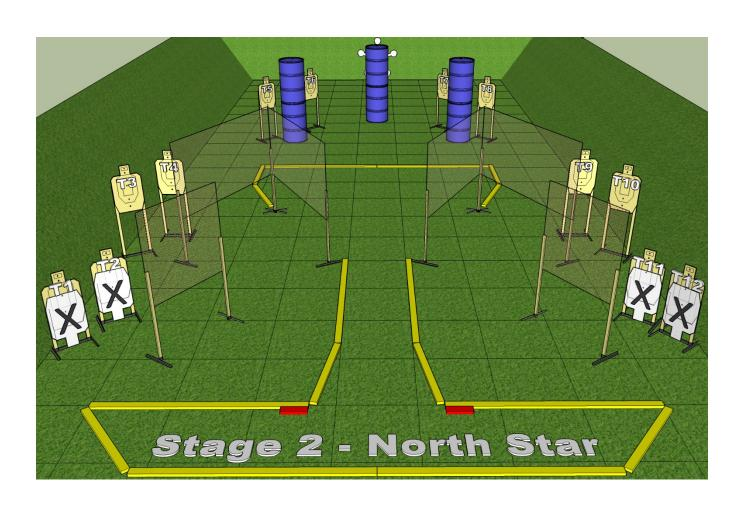
**PENALTIES**: Per the current edition of the USPSA Rule Book.

**STARTING POSITION:** Facing downrange, with toes on either Start Stick and wrists below belt. Handgun is loaded and holstered.

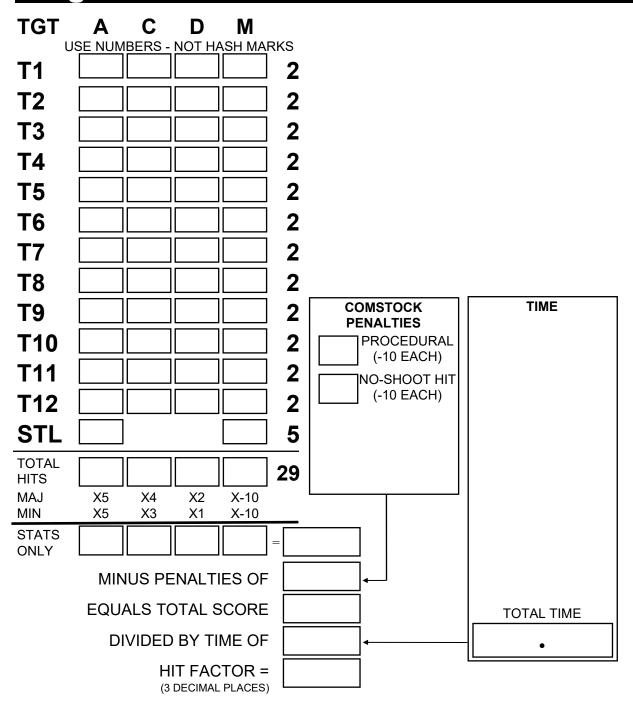
PCC is facing downrange with toes on either Start Stick. PCC is loaded, held in both hands, stock touching belt and muzzle pointed at nearest wall.

**STAGE PROCEDURE**: Upon start signal, engage targets from within the shooting area.

Are there any questions?



Stage 2 North Star



SHOOTER NUMBER	Open	Limited	L-10	SS	Prod	<b>Carry Optics</b>	PCC	Revolver	MAJOR	minor
	NAME	Ē						USPSA#		

# Stage 3 Long Shot

**SCORING**: This is a 24 round, 120 point, Comstock course of fire.

**TARGETS**: 10 USPSA targets, 2 USPSA Poppers and 2 USPSA Mini Poppers.

**SCORED HITS:** Best 2 per USPSA, steel down = 1A

START-STOP: Audible - Last shot

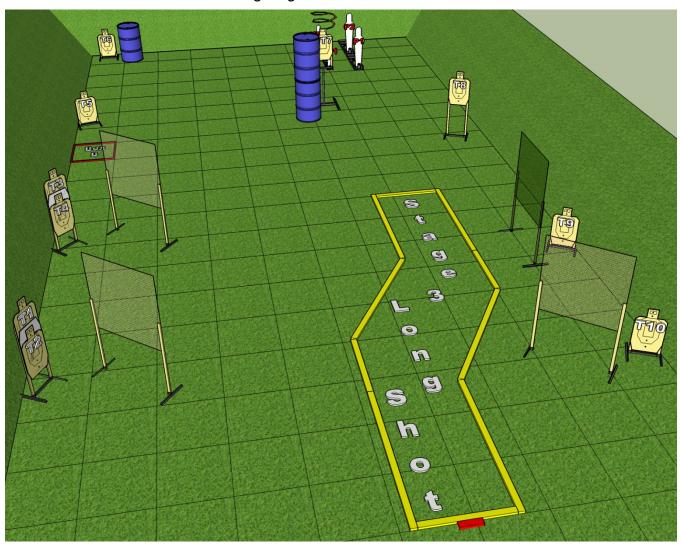
**PENALTIES**: Per the current edition of the USPSA Rule Book.

**STARTING POSITION:** Facing downrange, with toes on Start Stick with wrists above shoulders. Handgun is loaded and holstered.

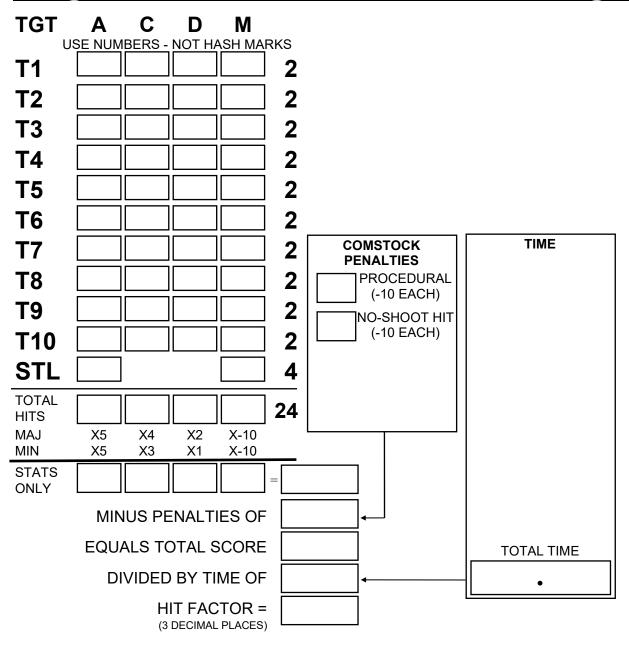
PCC is facing downrange with toes on Start Stick. PCC is loaded, held in both hands above head and muzzle pointed downrange.

**STAGE PROCEDURE**: Upon start signal, engage targets from within the shooting area. Drop Turner DT7 is activated by USPSA Popper P1, appears once and remains visible at rest (from Box B)

Are there any questions?



Stage 3 Long Shot



SHOOTER NUMBER	Open Limited	d L-10	SS	Prod	<b>Carry Optics</b>	PCC	Revolver	MAJOR	minor
	NAME						_USPSA#		

## Stage 4

## Remembering Rules

**SCORING**: This is a 32 round, 160 point, Comstock course of fire.

**TARGETS**: 16 USPSA targets

**SCORED HITS:** Best 2 per USPSA **START-STOP**: Audible - Last shot

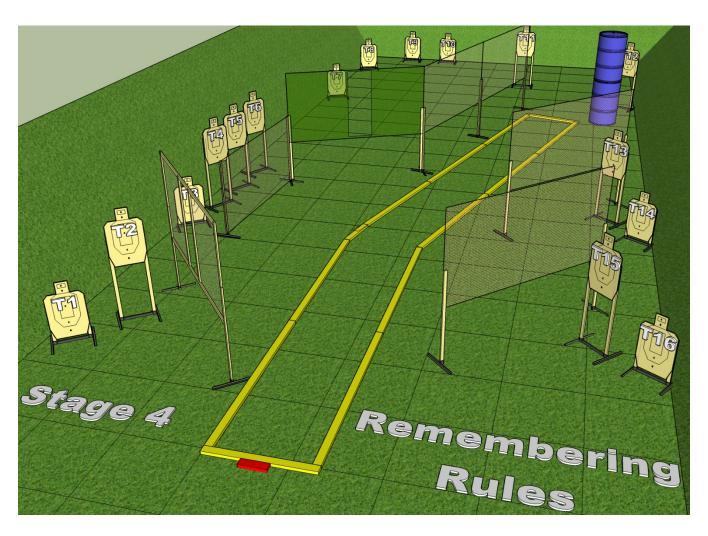
**PENALTIES**: Per the current edition of the USPSA Rule Book.

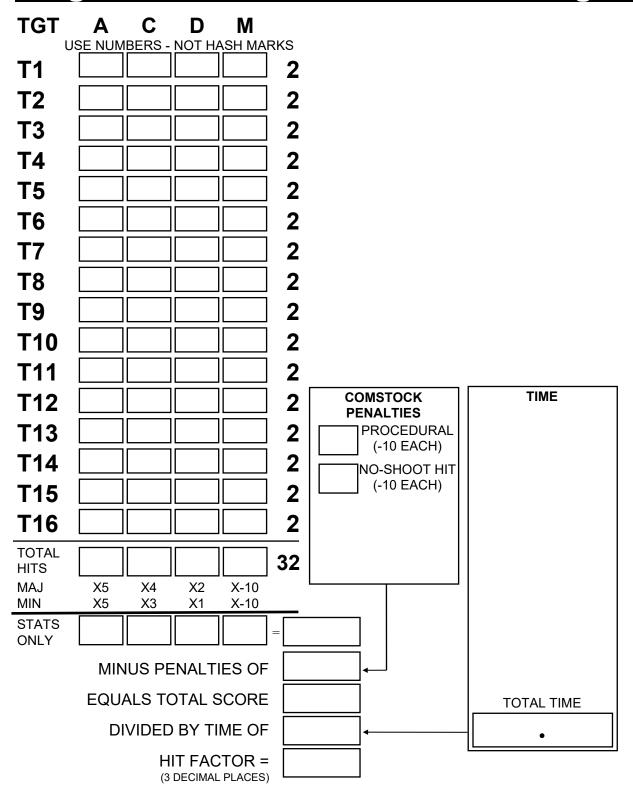
**STARTING POSITION:** Facing downrange, with toes on Start Stick and wrists below belt. Handgun is loaded and holstered.

PCC is facing downrange with toes on Start Stick. PCC is loaded, held in both hands, stock touching belt and muzzle pointed downrange.

**STAGE PROCEDURE**: Upon start signal, engage targets from within the shooting area. Green snow fence is Soft Cover.

Are there any questions?





SHOOTER NUMBER	Open I	Limited	L-10	SS	Prod	Carry Optics	PCC	Revolver	MAJOR	minor
	NAME							USPSA#		

## Stage 5

## **Blazer of July**

**SCORING**: This is a 32 round, 160 point, Comstock course of fire.

**TARGETS**: 16 USPSA targets

**SCORED HITS:** Best 2 per USPSA **START-STOP**: Audible - Last shot

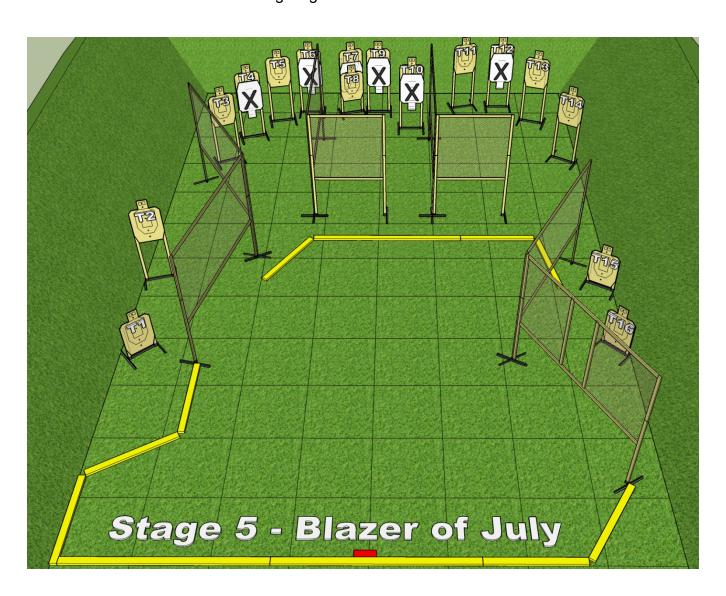
**PENALTIES**: Per the current edition of the USPSA Rule Book.

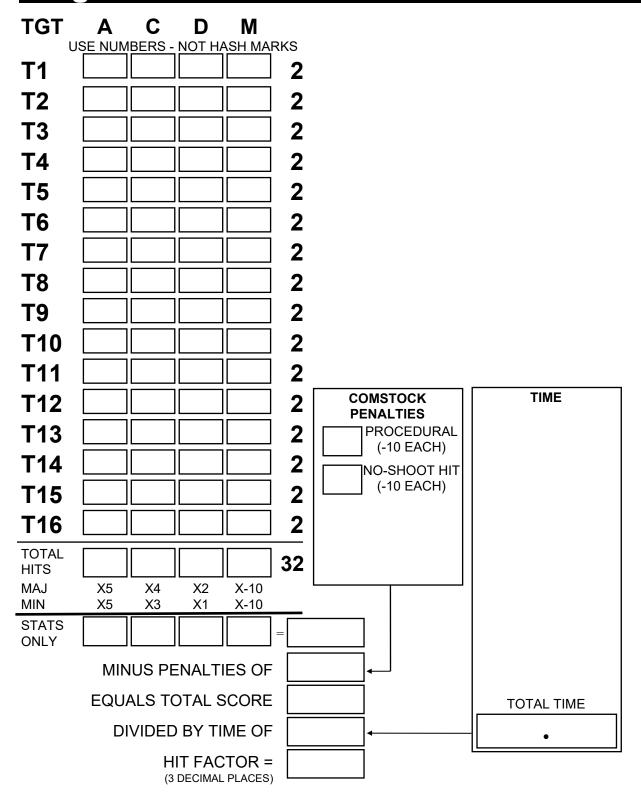
**STARTING POSITION:** Facing downrange, with toes on Start Stick and wrists below belt. Handgun is loaded and holstered.

PCC is facing downrange with toes on marks. PCC is loaded, held in both hands, stock touching belt and muzzle pointed downrange.

STAGE PROCEDURE: Upon start signal, engage targets from within the shooting area.

Are there any questions?





SHOOTER NUMBER	Open Limit	ted L	10 \$	SS	Prod	<b>Carry Optics</b>	PCC	Revolver	MAJOR	minor
	NAME							USPSA#		

### Stage 6

## Revenge of SD

**SCORING**: This is a 16 round, 80 point, Comstock course of fire.

**TARGETS**: 11 USPSA targets and 5 USPSA Mini Targets.

**SCORED HITS:** Best 1 per USPSA Targets and USPSA Mini Targets

START-STOP: Audible - Last shot

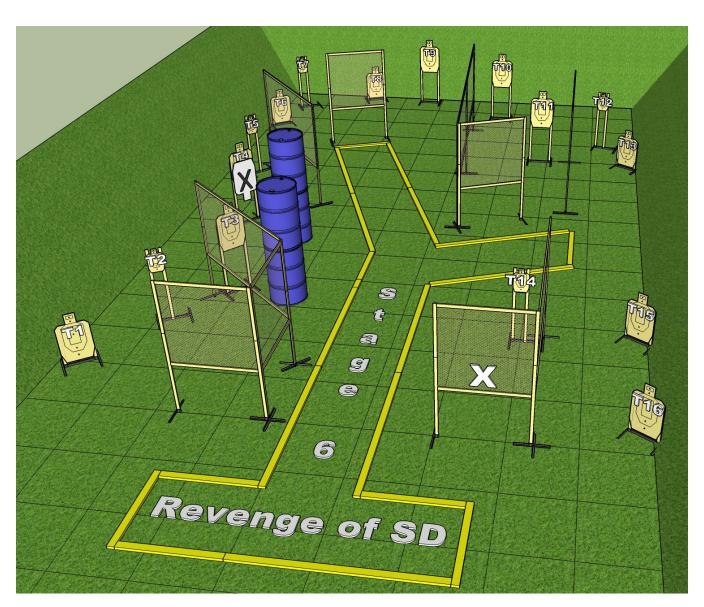
**PENALTIES**: Per the current edition of the USPSA Rule Book.

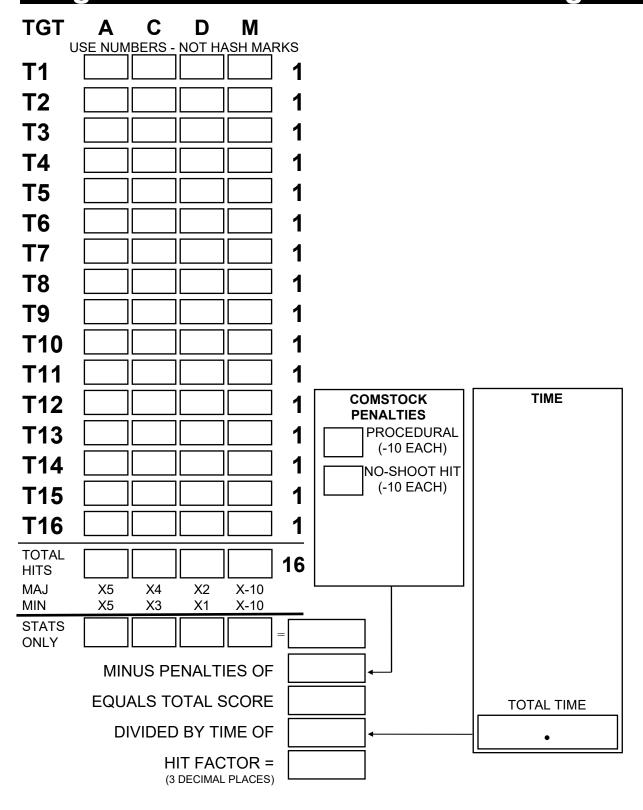
**STARTING POSITION:** Facing downrange, with hands on mark. Handgun is loaded and holstered.

PCC is facing downrange. PCC is loaded, held in both hands, stock touching belt and muzzle touching mark.

STAGE PROCEDURE: Upon start signal, engage targets from within the shooting area.

Are there any questions?





SHOOTER NUMBER	Open I	Limited	L-10	SS	Prod	Carry Optics	PCC	Revolver	MAJOR	minor
	NAME							USPSA#		