#### CM 19-01 HI-Jinx

Course Designer: David Jenkins Rules: per USPSA Rules



START POSITION: Standing in the shooting area, wrist below belt,

GUN READY CONDITION: Loaded and holstered

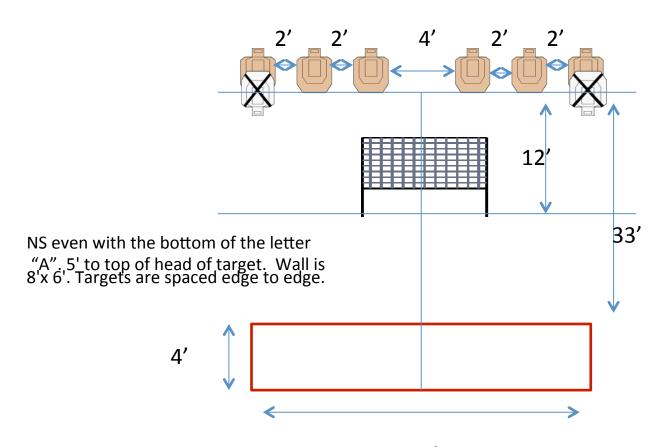
STAGE PROCEDURE: On signal engage targets as available.

SCORING: Comstock 12 Rounds,

TARGETS: 6 USPSA

SCORED HITS: Best 2

START-STOP: Audible - Last shot PENALTIES: Per USPSA Rules



#### CM 19-01 HI-Jinx

### Written Stage Briefing

HI Jinx is a 12 round, 60-point, Comstock Short Course. There are 6 USPSA targets. The best 2 hits per cardboard will score.

The handgun start position is standing anywhere inside the shooting area, wrists below belt with handgun loaded and holstered.

The PCC start position is standing anywhere inside shooting area, holding loaded PCC with safety on, stock on belt, muzzle pointing downrange.

On the audible start signal, engage targets as they become available from within the shooting area.



## Stage 2

### **Open Shooter Delight**

**SCORING**: This is a 27 round, 135 point, Comstock course of fire.

**TARGETS**: 12 USPSA targets and 3 USPSA Poppers **SCORED HITS**: Best 2 per USPSA, steel down = 1A

START-STOP: Audible - Last shot

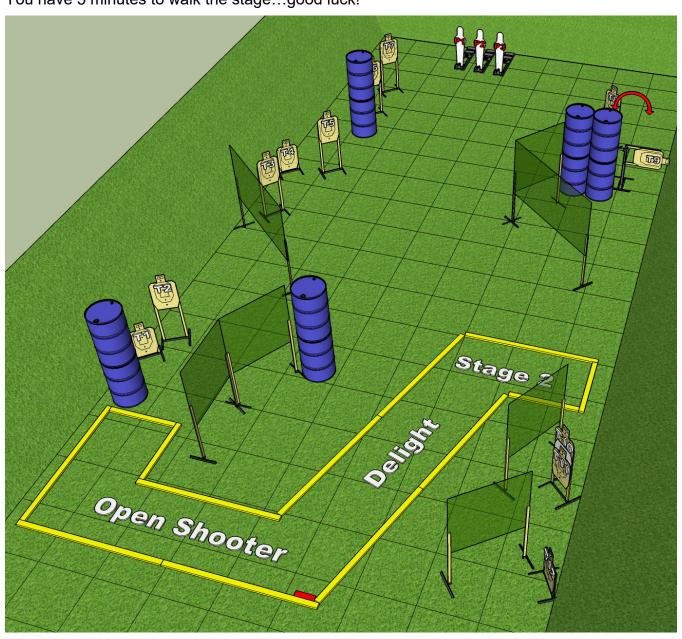
**PENALTIES**: Per the current edition of the USPSA Rule Book.

**STARTING POSITION:** Facing downrange, with feet touching the Start Stick and wrists below belt. Handgun is loaded and holstered.

PCC is facing downrange with feet touching the Start Stick. PCC is loaded, held in both hands, stock touching belt and muzzle pointed downrange.

STAGE PROCEDURE: Upon start signal, engage targets from within the shooting area.

Are there any questions?



TGT	<b>A</b> ISE NUM	C	D NOT H	M	oke.		
T1	INOINI	DENO -	NOT H	ASH WAR	2		
<b>T2</b>					2		
<b>T3</b>					2		
<b>T4</b>					2		
<b>T5</b>					2		
<b>T6</b>					2		
<b>T7</b>					2		
<b>T8</b>					2		
<b>T9</b>					2	COMSTOCK PENALTIES	TIME
T10					2	PROCEDURAL (-10 EACH)	
T11					2	NO-SHOOT HIT	
T12					2	(-10 EACH)	
STL					3		
TOTAL HITS					27		
MAJ MIN	X5 X5	X4 X3	X2 X1	X-10 X-10			
STATS ONLY					=		
	MIN	IUS PE	NALT	IES OF			
	EQUA	ALS TO	OTAL S	CORE			TOTAL TIME
	DI	VIDED	BY TI	ME OF		•	
				TOR =			

SHOOTER NUMBER	Open L	_imited	L-10	SS	Prod	<b>Carry Optics</b>	PCC	Revolver	MAJOR	minor
	NAME							USPSA#		

# Stage 3 May Blazer

**SCORING**: This is a 30 round, 150 point, Comstock course of fire.

**TARGETS**: 15 USPSA targets

**SCORED HITS:** Best 2 per USPSA, steel down = 1A

START-STOP: Audible - Last shot

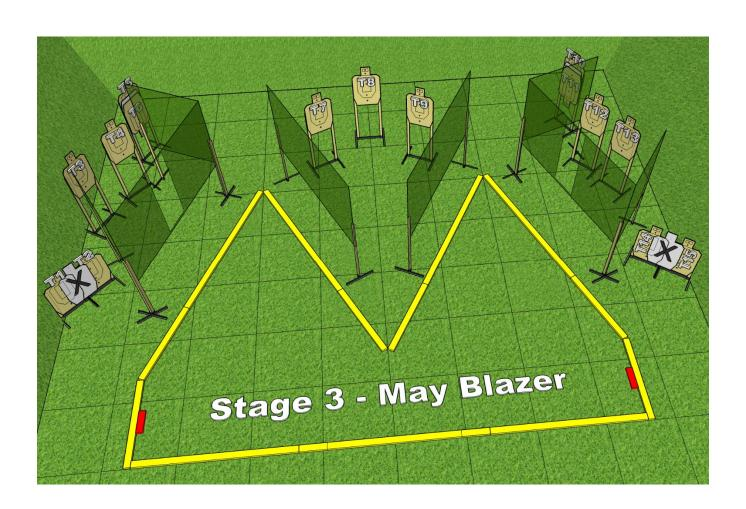
**PENALTIES**: Per the current edition of the USPSA Rule Book.

**STARTING POSITION:** Facing downrange, with toes touching either Start Stick and wrists below belt. Handgun is loaded and holstered.

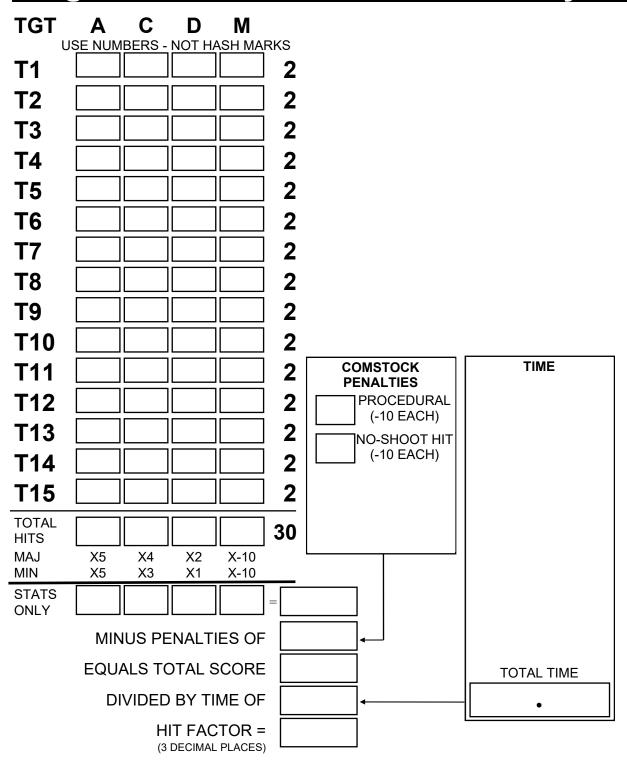
PCC is facing downrange with toes touching either Start Stick. PCC is loaded, held in both hands, stock touching belt and muzzle pointed at the corner of the nearest wall.

STAGE PROCEDURE: Upon start signal, engage targets from within the shooting area.

Are there any questions?



Stage 3 May Blazer



SHOOTER NUMBER	Open L	_imited	L-10	SS	Prod	Carry Optics	PCC	Revolver	MAJOR	minor
	NAME							USPSA#		

Stage 4 Boxed In

SCORING: This is a 16 round, 80 point, Comstock course of fire.

**TARGETS**: 6 USPSA targets and 4 USPSA Poppers **SCORED HITS**: Best 2 per USPSA, steel down = 1A

**START-STOP**: Audible - Last shot

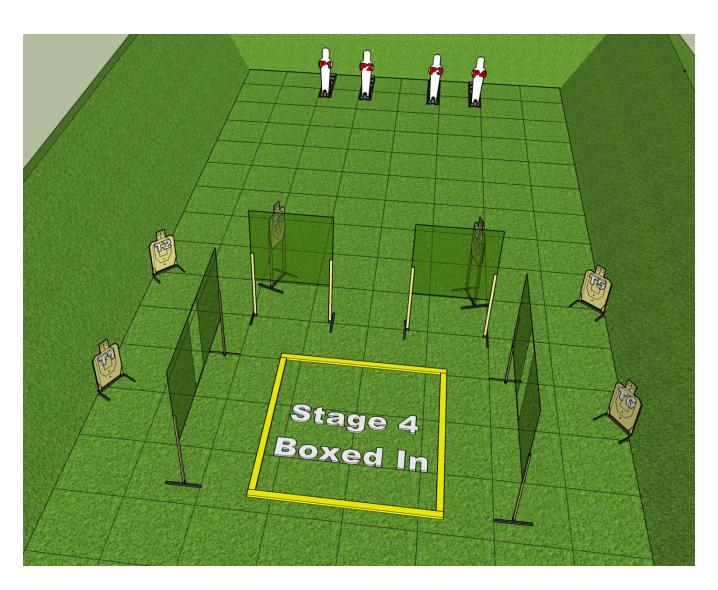
**PENALTIES**: Per the current edition of the USPSA Rule Book.

**STARTING POSITION:** Facing downrange standing anywhere in the shooting area. Handgun is loaded and holstered.

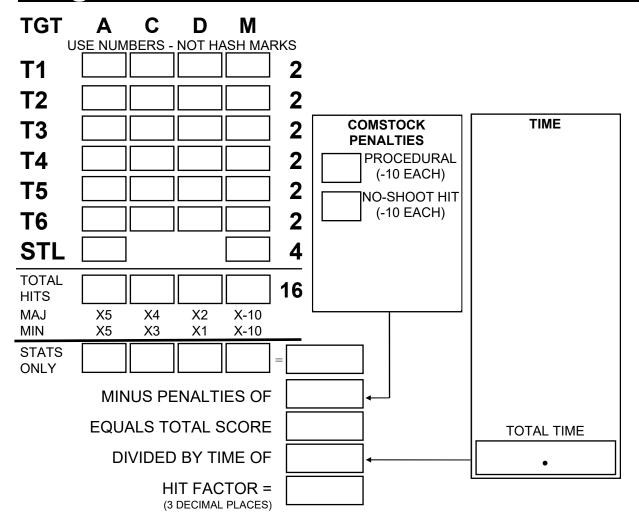
PCC is facing downrange standing anywhere in the shooting area. PCC is loaded, held in both hands, stock touching belt and muzzle pointed downrange.

STAGE PROCEDURE: Upon start signal, engage targets from within the shooting area.

Are there any questions?



Stage 4 Boxed In



SHOOTER NUMBER	Open	Limited	L-10	SS	Prod	<b>Carry Optics</b>	PCC	Revolver	MAJOR	minor
	   Name	<b>=</b>						USPSA#		

## Stage 5 I Threw A Brick Through A Window

**SCORING**: This is a 24 round, 120 point, Comstock course of fire.

**TARGETS**: 12 USPSA targets

**SCORED HITS:** Best 2 per USPSA, steel down = 1A

**START-STOP**: Audible - Last shot

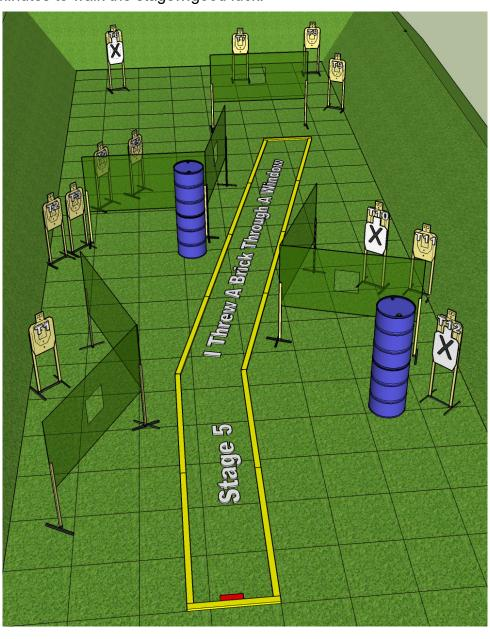
**PENALTIES**: Per the current edition of the USPSA Rule Book.

**STARTING POSITION:** Facing downrange, with heels touching the Start Stick and wrists below belt. Handgun is loaded and holstered.

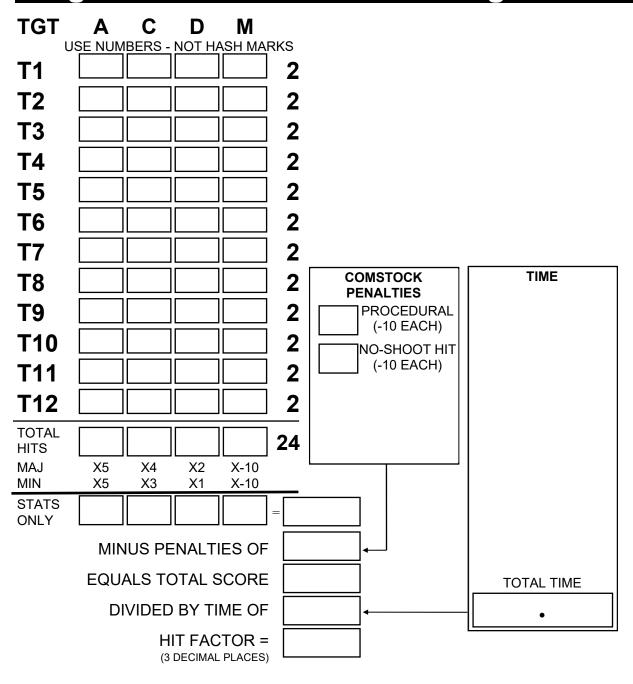
PCC is facing downrange with heels touching the Start Stick. PCC is loaded, held in both hands, stock touching belt and muzzle pointed downrange.

STAGE PROCEDURE: Upon start signal, engage targets from within the shooting area.

Are there any questions?



## Stage 5 I Threw A Brick Through A Window



SHOOTER NUMBER	Open	Limited	L-10	SS	Prod	<b>Carry Optics</b>	PCC	Revolver	MAJOR	minor
	   Name	<b>=</b>						USPSA#		

SCORING: This is a 23 round, 115 point, Comstock course of fire.

**TARGETS**: 9 USPSA targets and 5 Plates.

**SCORED HITS:** Best 2 per USPSA, steel down = 1A

**START-STOP**: Audible - Last shot

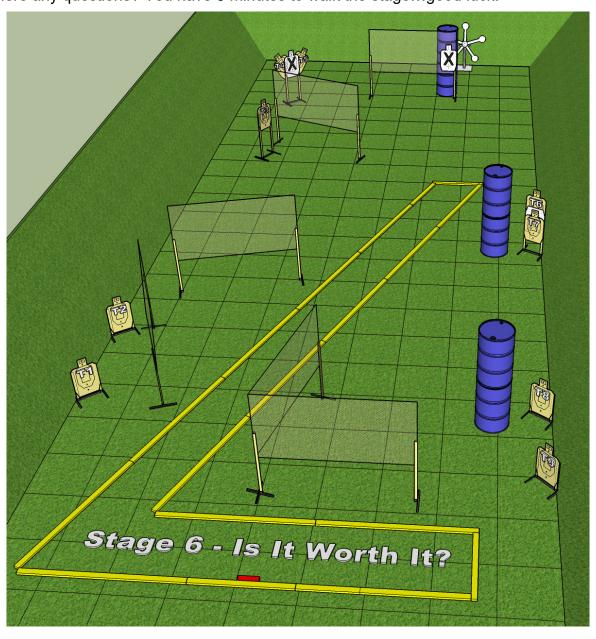
**PENALTIES**: Per the current edition of the USPSA Rule Book.

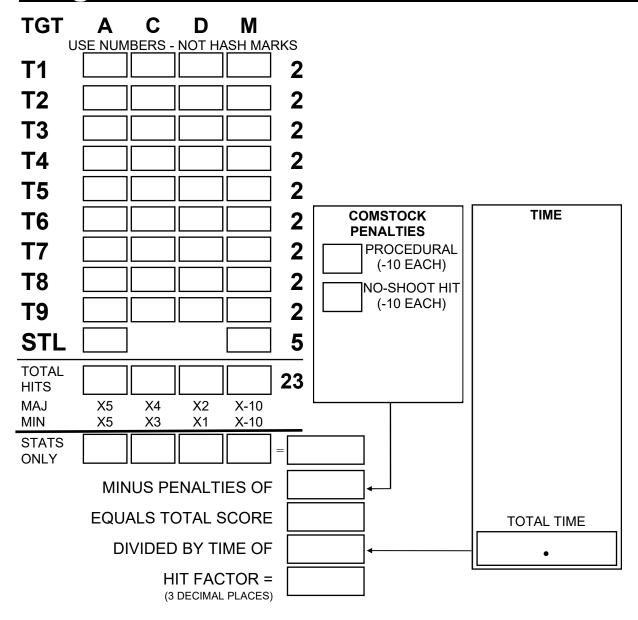
**STARTING POSITION:** Facing downrange, with feet touching Start Stick. Handgun is loaded and holstered.

PCC is facing downrange with feet touching Start Stick. PCC is loaded, held in both hands, stock touching belt and muzzle pointed downrange.

**STAGE PROCEDURE**: Upon start signal, engage targets from within the shooting area. Steel Plates in front of Texas Star are NO SHOOTS. Penalties apply.

Are there any questions? You have 5 minutes to walk the stage...good luck!





SHOOTER NUMBER	Open Limite	d L-10	ss	Prod	Carry Optics	PCC	Revolver	MAJOR	minor
	NAME						_USPSA#		