

CM 99-21

RULES: USPSA Handgun Competition Rules, current edition COURSE DESIGNER: Mike Knupp-Modifications by US Design Team

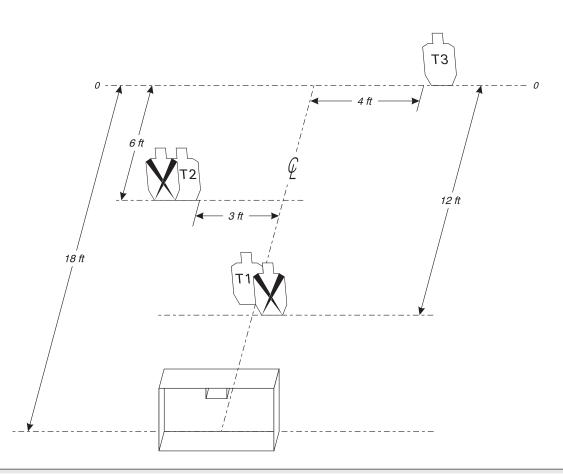
START POSITION: Standing behind counter, both wrists above respective shoulders, loaded gun and magazines to be used on the shelf under the counter as per ready condition in rule 8.1.1 and 8.1.2. Gun must be on its side - not propped up by any artificial means. Magazines may be flat or on edge on the shelf. Neither the gun nor the magazines may extend beyond the open edge of the shelf.

STAGE PROCEDURE

Upon start signal, from behind the counter engage T1-T3 with only two rounds per target. Then make a mandatory reload with a magazine taken from the shelf and from behind the counter engage T1-T3 with only two rounds per target.

SCORING

SCORING:Virginia Count, 12 rounds, 60 pointsTARGETS:3 MetricSCORED HITS:Best 4/paperSTART - STOP:Audible - Last shotPENALTIES:Per current edition of USPSA Handgun
Competition Rules
Failure to perform mandatory reload
will result in one procedural penalty per
shot fired.



SETUP NOTES: Set paper targets to 5 feet high at shoulders. The "counter" can consist of saw horses. The shelf can be an opened cardboard box nailed to the underside of planking or boards. Have a replacement handy. Counter is 4 feet high by 8 feet wide by 2 feet deep.



Shelf is 12 inches wide by 12 inches deep by 6 inches high. The edge of the no-shoot's non-scoring border is touching the A-zone perforation of T1. This edge is also used to center the target array on center line. The top of the noshoot is even with the shoulder of the target.

CM 99-21 Mini Mart

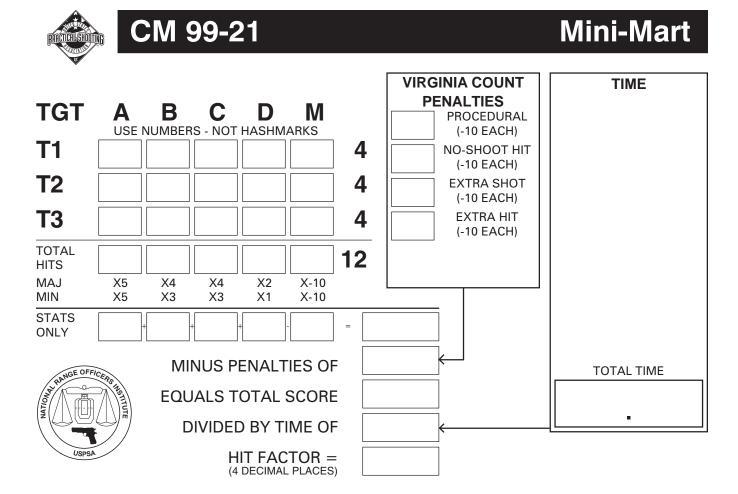
Written Stage Briefing

Mini Mart is a 12-round, 60-point Virginia Count Classifier course. There are three Metric targets. The best four hits per target will score. The start signal is audible.

The start position is standing behind the counter, both wrists above respective shoulders, loaded gun and all magazines to be used on the shelf under the counter. Gun must be on its side - not propped up by any artificial means. Neither the gun nor the magazines may extend beyond the open edge of the shelf. PCC: Loaded carbine and all magazines to be used are placed on top of the counter. Gun must be on its side, pointed downrange - not propped up by any artificial means. Neither the gun nor the magazines may extend beyond the rear edge of the counter.

Stage Procedure: Upon start signal, from behind the counter engage T1-T3 with only two rounds per target, then make a mandatory reload, then from behind the counter engage T1-T3 with only two rounds per target.





						REMAR	KS	
Shooter:								
RO:								
SHOOTER NUMBER	Open	Lim.	Lim. 10	Prod.	Rev.	Sing. St.	MAJOR	minor
	NAME					USPSA #_		

Hold My Beer

SCORING: This is a 16 round, 80 point, Comstock course of fire.

TARGETS: 8 USPSA targets

SCORED HITS: Best 2 per USPSA

START-STOP: Audible - Last shot

PENALTIES: Per the current edition of the USPSA Rule Book.

STARTING POSITION: Feet touching Start Stick and bag with 6-pack in your possession.

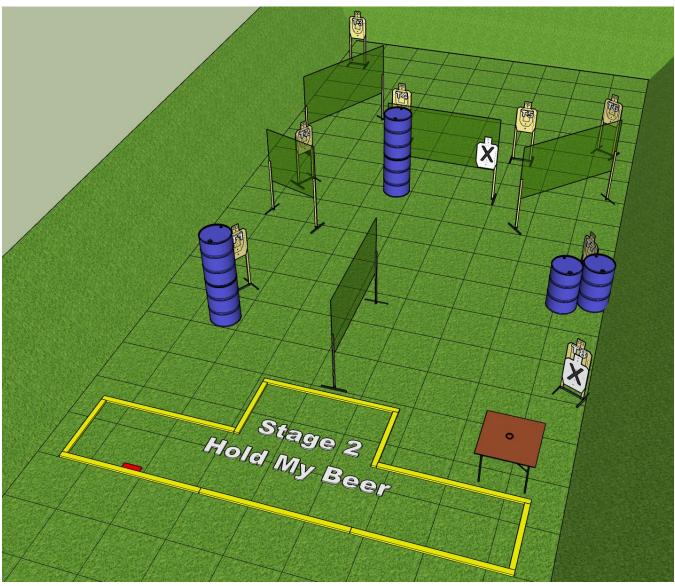
Handgun is loaded and holstered.

PCC is loaded, held in both hands, stock touching belt and muzzle pointed downrange.

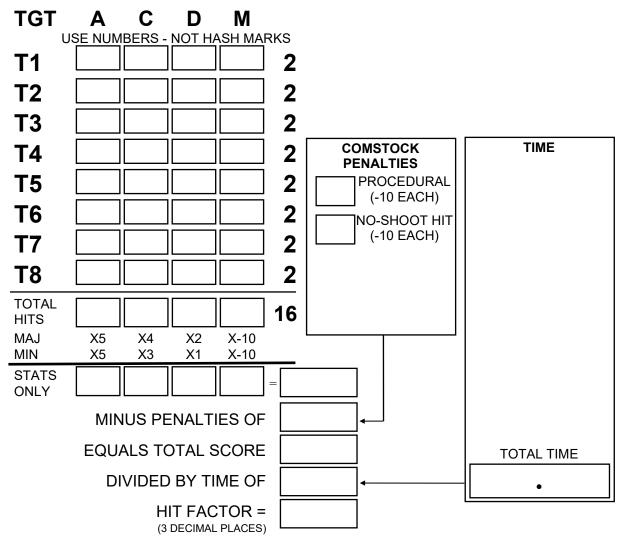
STAGE PROCEDURE: Upon start signal, engage targets from within the shooting area. Bag must be placed on table prior to last shot or 1 Procedural.

Are there any questions?

You have 5 minutes to walk the stage...good luck!







SHOOTER NUMBER	Open Limite	I L-10	SS	Prod	Carry Optics	PCC	Revolver	MAJOR	minor
	NAME		1 1 1 1				_ USPSA #		

Stealing Atoms

SCORING: This is a 22 round, 110 point, Comstock course of fire.

TARGETS: 11 USPSA targets

SCORED HITS: Best 2 per USPSA

START-STOP: Audible - Last shot

PENALTIES: Per the current edition of the USPSA Rule Book.

STARTING POSITION: Standing with both feet completely outside of the shooting area.

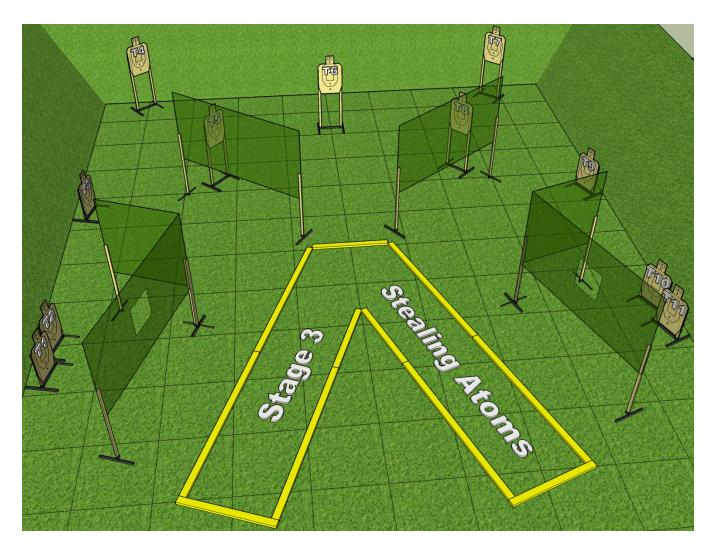
Handgun is loaded and holstered with wrists below belt.

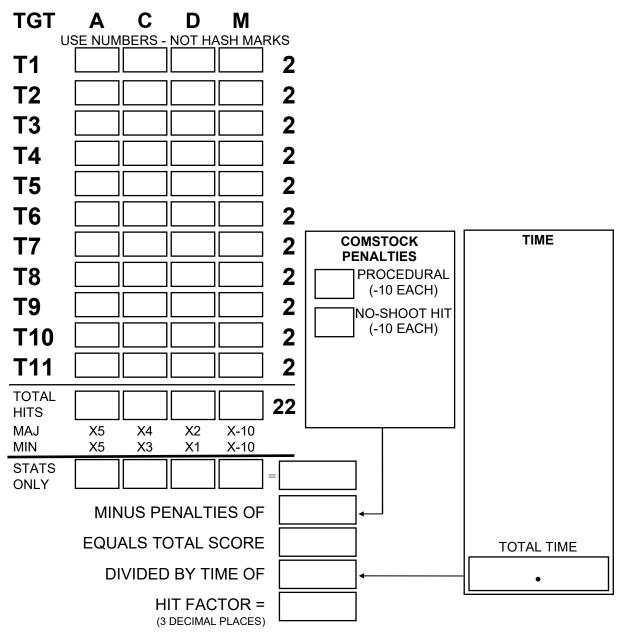
PCC is loaded with safety on, held in both hands, stock touching belt and muzzle pointed directly downrange.

STAGE PROCEDURE: Upon start signal, engage targets from within the shooting area.

Are there any questions?

You have 5 minutes to walk the stage...good luck!





SHOOTER NUMBER	Open Limited L-	10 SS Proc	d Carry Optics	PCC	Revolver	MAJOR	minor
	NAME				_USPSA #		

Stealing Atoms

2021 Experiment

SCORING: This is a 14 round, 70 point, Comstock course of fire.

TARGETS: 2 USPSA targets, 2 USPSA Poppers and 6 USPSA Mini Poppers.

SCORED HITS: Best 3 per USPSA, steel down = 1A

START-STOP: Audible - Last shot

PENALTIES: Per the current edition of the USPSA Rule Book.

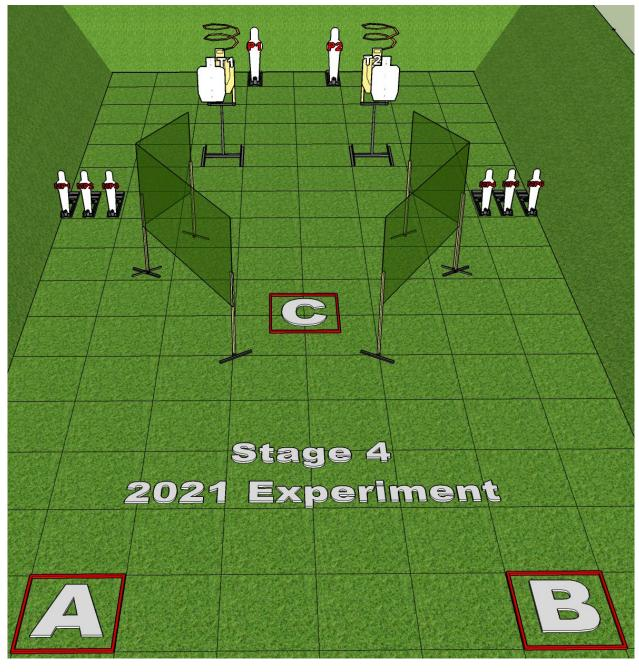
STARTING POSITION: Facing downrange, standing in any box.

Handgun is loaded and holstered.

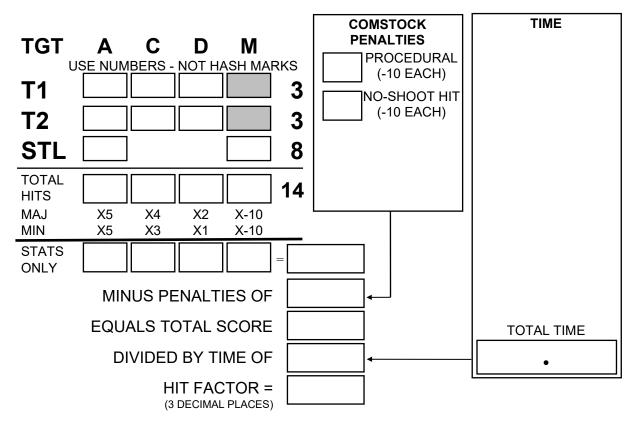
PCC is loaded, held in both hands, stock touching belt and muzzle pointed downrange.

STAGE PROCEDURE: Upon start signal, engage targets from within the shooting area. P1 activates Drop Turner T2 and P2 activates Drop Turner T1. Both disappear at rest.

Are there any questions? You have 5 minutes to walk the stage...good luck!



2021 Experiment



SHOOTER NUMBER	Open Limited	L-10 S	S Prod	Carry Optics	PCC	Revolver	MAJOR	minor
	NAME					_USPSA #		

Merry Poppins

SCORING: This is a 19 round, 95 point, Comstock course of fire.

TARGETS: 7 USPSA targets, 2 USPSA Poppers and 3 USPSA Mini Poppers.

SCORED HITS: Best 2 per USPSA, steel down = 1A

START-STOP: Audible - Last shot

PENALTIES: Per the current edition of the USPSA Rule Book.

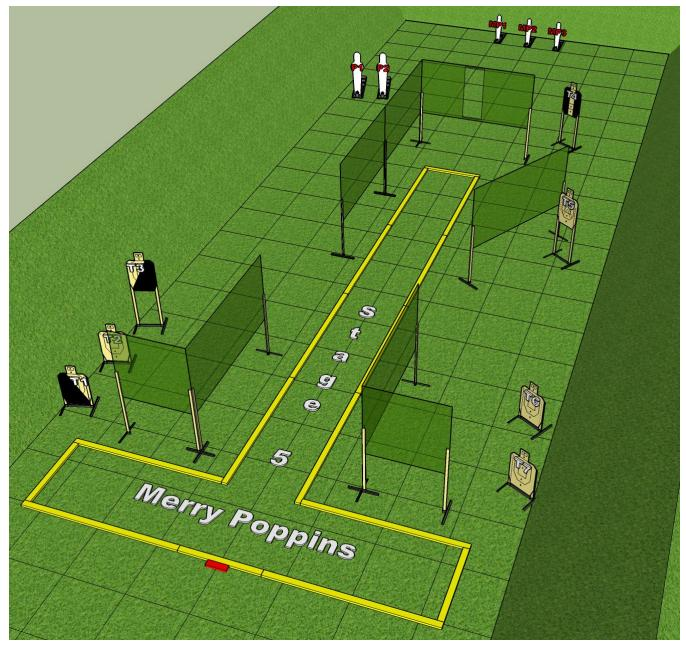
STARTING POSITION: Facing downrange, with toes touching Start Stick.

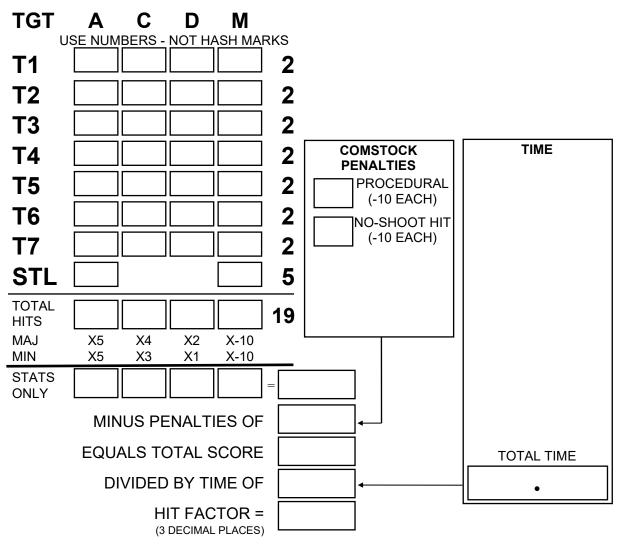
Handgun is loaded and holstered.

PCC is loaded, held in both hands, stock touching belt and muzzle pointed downrange.

STAGE PROCEDURE: Upon start signal, engage targets from within the shooting area.

Are there any questions? You have 5 minutes to walk the stage...good luck!





SHOOTER NUMBER	Open Limited	L-10 SS	Prod	Carry Optics	PCC	Revolver	MAJOR	minor
	NAME					_USPSA #		

Ammo Shortage Mini Blazer

SCORING: This is a 24 round, 120 point, Comstock course of fire.

TARGETS: 12 USPSA targets

SCORED HITS: Best 2 per USPSA

START-STOP: Audible - Last shot

PENALTIES: Per the current edition of the USPSA Rule Book.

STARTING POSITION: Facing downrange, with toes touching the Start Stick.

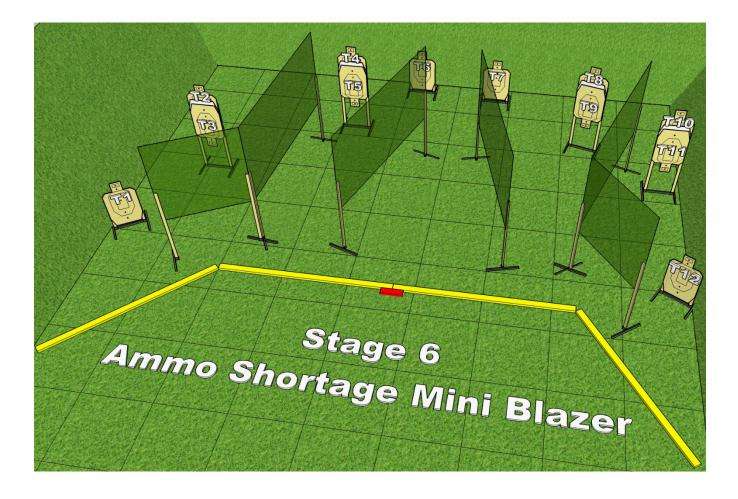
Handgun is loaded and holstered.

PCC is loaded, held in both hands, stock touching belt and muzzle pointed downrange.

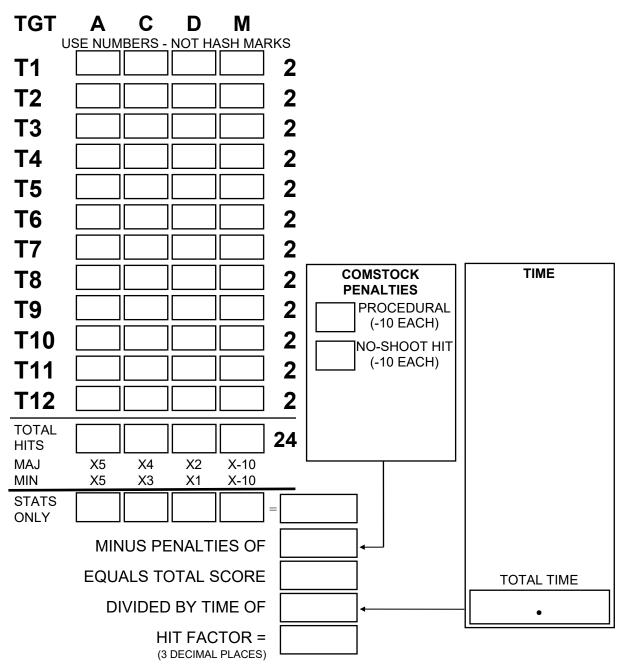
STAGE PROCEDURE: Upon start signal, engage targets from within the shooting area.

Are there any questions?

You have 5 minutes to walk the stage...good luck!



Ammo Shortage Mini Blazer



SHOOTER NUMBER	Open Limited	L-10 S	SS Prod	Carry Optics	PCC	Revolver	MAJOR	minor
	NAME					_USPSA #		