Can You Count

RULES: USPSA Rule Book, Current Edition

COURSE DESIGNER: Mark Ramsey and John Golson

START POSITION: Standing erect in Box A, arms hanging naturally at sides. Handgun is loaded and holstered as per ready condition in rule 8.1.1 and 8.1.2.

STAGE PROCEDURE

On signal, from Box A only:

String 1: Engage T1 with five rounds only. Perform a mandatory reload and engage T2 with five rounds

only

String 2: Engage T3 with five rounds only. Perform a mandatory reload and engage T4 with five rounds

only.

Targets within a string may be engaged in any order without penalty

SCORING

SCORING: Virginia Count, 20 rounds, 100 points

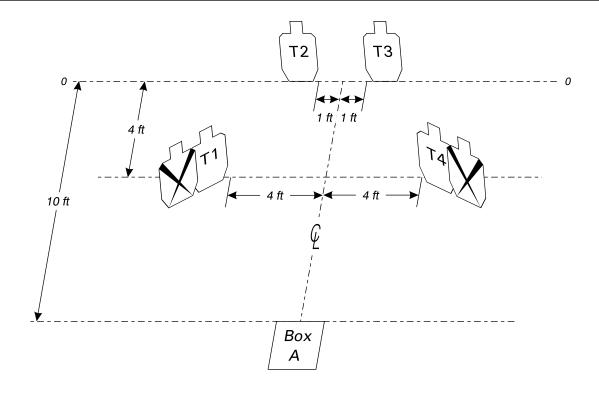
TARGETS: 4 IPSC SCORED HITS: Best 5/paper START - STOP: Audible - Last shot

PENALTIES: Per current edition of USPSA Rule

Book.

Failure to perform reload is per-shot-

fired penalty.



SETUP NOTES: Set targets T1 and T4 to 4 feet high at shoulders and angled at 45 degrees from the center line. Set targets T2 and T3 to 5 feet at shoulders. Scoring lines of no-shoots overlay C-zone scoring lines



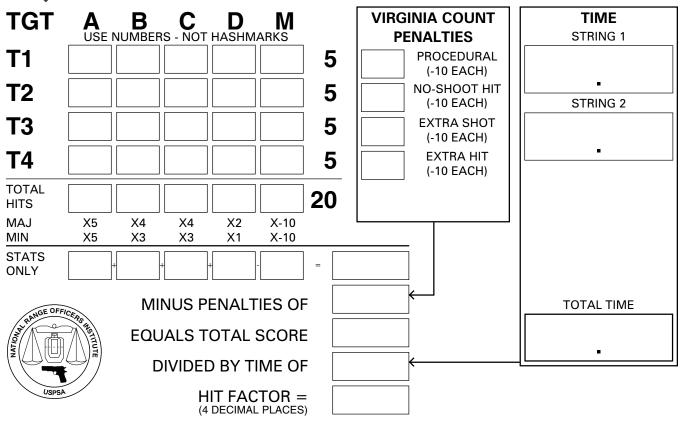
of targets. Bottom of no-shoot is even with bottom of target. Box A is 3 feet by 3 feet.

New 6/1/2006 157



CM 06-03

Can You Count



						REMAR	RKS	
Shooter:								
RO:								
SHOOTER NUMBER	Open	Lim.	Lim. 10	Prod.	Rev.	Sing. St.	MAJOR	minor
	NAME					USPSA		

RULES: Practical Shooting Handbook, Latest Edition COURSE DESIGNER: Dave Miller — Modifications by US Design Team

START POSITION: Standing naturally behind fault line, facing downrange, hands relaxed at sides. Handgun is loaded and holstered as per ready condition in rule 8.1.1 and 8.1.2.

STAGE PROCEDURE

String 1. On signal, from behind 15-yard fault line, engage T1-T3 with only two rounds each freestyle, perform a mandatory reload and re-engage T1-T3 with only two rounds each, strong hand only.

String 2. On signal, from behind 10-yard fault line, engage T1-T3 with only two rounds each freestyle, perform a mandatory reload and re-engage T1-T3 with only two rounds each, weak hand only.

Stacking of shots is not allowed.

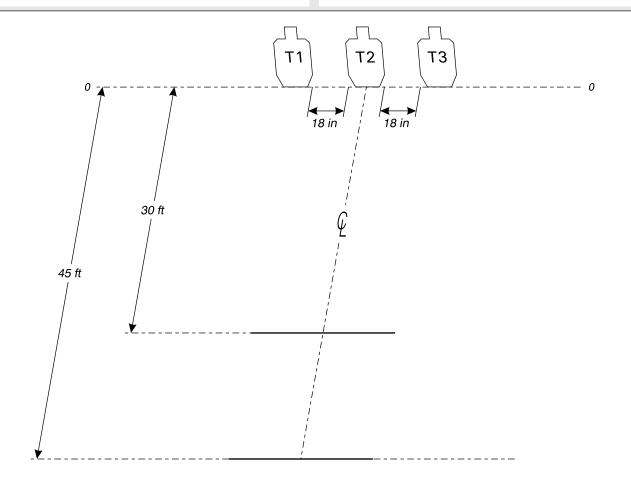
SCORING

SCORING: Virginia Count, 24 rounds, 120 points

TARGETS: 3 IPSC SCORED HITS: Best 8/paper START - STOP: Audible - Last shot

PENALTIES: Per current edition USPSA Practical

Shooting Handbook.

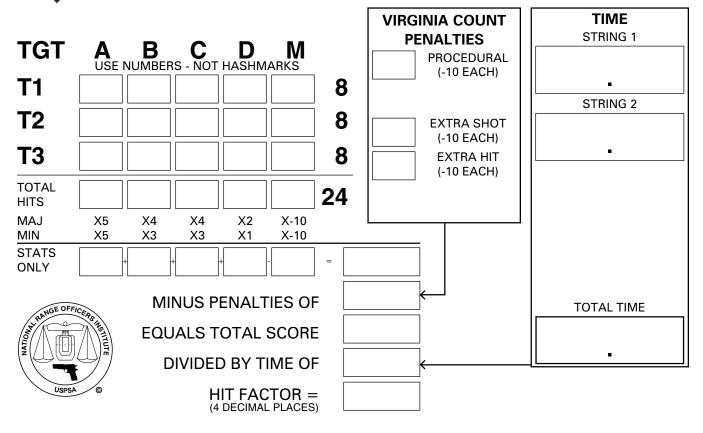


SETUP NOTES: Targets are set to 5 feet high at shoulder.





High Standards



Shooter:						REMAF	RKS	
RO:								
SHOOTER NUMBER	Open	Lim.	Lim. 10	Prod.	Rev.	Sing. St.	MAJOR	minor
	NAME					_USPSA		

Steeler Standards

RULES: USPSA Rule Book, Current Edition

COURSE DESIGNER: George Jones

START POSITION: Standing in Box A, hands above shoulders. Handgun is loaded and holstered as per ready condition in rule 8.1.1 and 8.1.2.

STAGE PROCEDURE

String 1: From Box A only, engage T1-T4 with only one round each freestyle, then perform a mandatory reload, then re-engage T1-T4 with one round each freestyle.

String 2: From Box A only, engage T1-T4 with only one round each freestyle, then perform a mandatory reload, then re-engage T1-T4 with one round each strong hand only.

String 3: From Box A only, engage T1-T4 with one round each weak hand only.

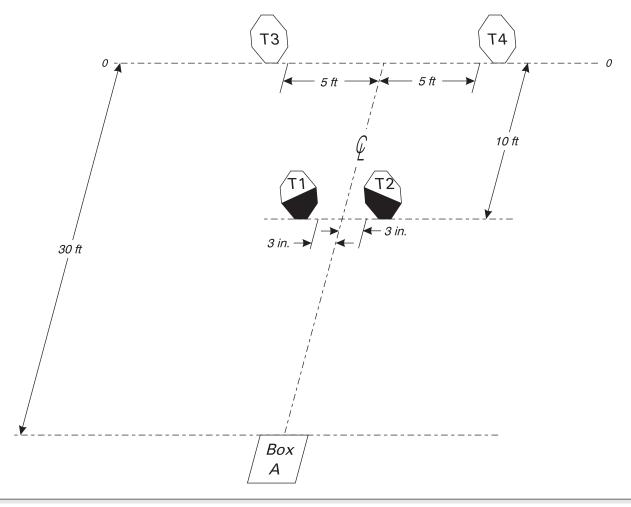
SCORING

SCORING: Virginia Count, 20 rounds, 100 points

TARGETS: 4 Classic SCORED HITS: Best 5/paper START - STOP: Audible - Last shot

PENALTIES: Per current edition of USPSA Rule

Book.



SETUP NOTES: T1 and T2 are 4.5 feet high at top of target. Set targets T1 and T2 six inches apart edge to edge. T3 and T4 are 4 feet high at top of target. Box A is 3 feet by 3 feet.

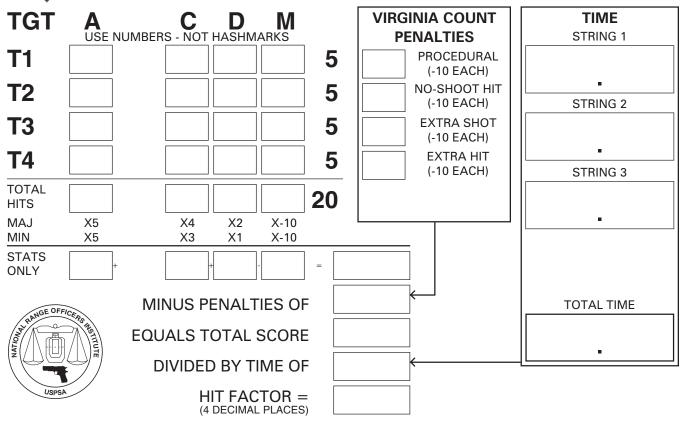


New 1/1/2008 1777



CM 08-02

Steeler Standards



						REMAR	KS	
Shooter:								
RO:								
SHOOTER NUMBER	Open	Lim.	Lim. 10	Prod.	Rev.	Sing. St.	MAJOR	minor
	NAME					USPSA		
178								



RULES: Practical Shooting Handbook, Latest Edition COURSE DESIGNER: US Design Team

START POSITION: Standing in either Box A or Box B, both arms hanging relaxed at sides. Handgun is loaded and holstered as per ready condition in rule 8.1.1 and 8.1.2.

STAGE PROCEDURE

From Box A engage only T1-T3 with two rounds each. From Box B engage only T4-T6 with two rounds each. Start in either Box A or Box B. Upon start signal, from the starting box engage the appropriate targets. Move to the remaining box and engage the appropriate targets.

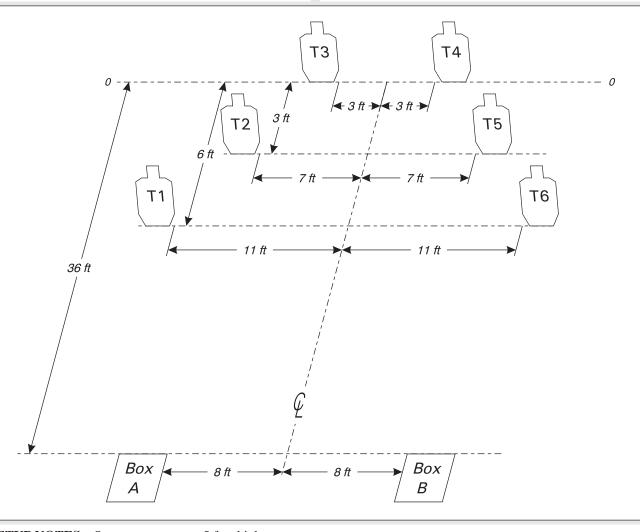
SCORING

SCORING: Comstock, 12 rounds, 60 points

TARGETS: 6 IPSC SCORED HITS: Best 2/paper START - STOP: Audible - Last shot

PENALTIES: Per current edition USPSA Practical

Shooting Handbook.



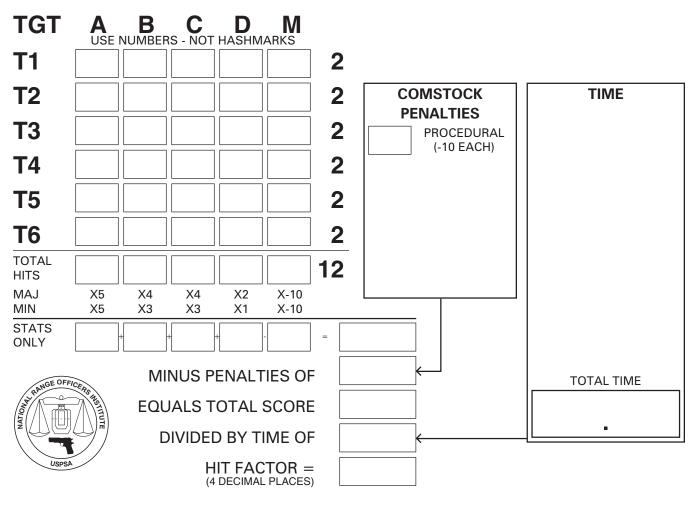
SETUP NOTES: Set paper targets to 5 feet high at shoulders. Shooting boxes are 3 feet by 3 feet.





CM 99-10

Times Two



Shooter:						REI	MARI	KS	
SHOOTER NUMBER	Open	Lim.	Lim. 10	Prod.	Rev.	Sing. St.		MAJOR	minor
38	NAME					USPSA			_