Speed It U

RULES: Practical Shooting Handbook, Latest Edition **COURSE DESIGNER:** Bud Connolly

START POSITION: Standing in Box A with hands naturally at sides. Handgun is loaded and holstered as per ready condition in rule 8.1.1 or 8.1.2.

STAGE PROCEDURE

On signal, engage T1, T2 & PP1 from Box A, move to Box B and Engage T3, T4 & PP2. Move to Box C and Engage T5, T6 & PP3. Move to Box D and Engage T7, T8 & PP4. One Procedural for not engaging target from proper box.

SCORING

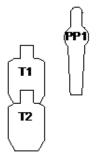
SCORING: Comstock, 20 rounds, 100 points

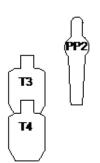
TARGETS: 8 IPSC, 4 PP

SCORED HITS: Best 2 per IPSC, steel down = 1A

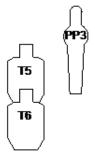
START-STOP: Audible - Last shot **PENALTIES:** Procedural. -10

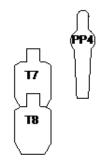
Miss. -10





Box





Box







SETUP NOTES: Set Targets 4' in front of steel. Lower target in array is set with the top of the head touching the bottom of the A zone of upper target. Box A is 20 yards from Steel, Box B is 16 yards, Box C is 12 yards and Box D is 8 yards. Spread out boxes to use space remaining after setting up Stage 4 – CM 03-18 High Standards.

RO NOTES: Watch for Foot Faults.