Stage 1

Long Road to Hell

RULES: Practical Shooting Handbook, Latest Edition COURSE DESIGNER: Edgar Henry

START POSITION: Standing in Box A with hands clasped in front of belly button. Handgun is loaded and holstered as per ready condition in rule 8.1.1 or 8.1.2.

STAGE PROCEDURE

On signal draw and engage PP1 – PP3 from Box A. Engage T1-T11 with two (2) rounds each and knock down P1-P3 as and when visible.

One Procedural per hit on PP1-PP3 while faulting Box A. Engaging PP1-PP3 with both feet out of Box A will be a Match DQ.

SCORING

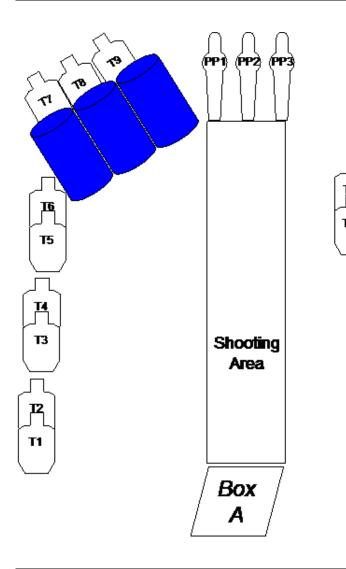
SCORING: Comstock, 28 rounds, 140 points

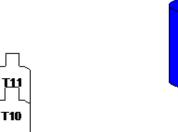
TARGETS: 11 IPSC, 3 PP, 3 Plates

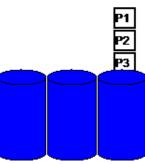
SCORED HITS: Best 2 per IPSC, steel down = 1A

START-STOP: Audible - Last shot
PENALTIES: Procedural. -10
No-shoot hit. -10

Miss. -10







SETUP NOTES: Set up as tight against the left side of West Bay as possible. Use a soft wall to block off Stage 2 from view at end of shooting area. Place barrels so that P1-P3 are only visible from the extreme end of the shooting area. T7-T9 are on short 45° target stands. Stage 2 – CM 99-45 Easy Street will be set up in the Right side of this bay.

RO NOTES: Watch for foot faults while engaging PP1-PP3.